

PRESENTED BY: COLE SOUSA

June 27-29, 2017



www.FLDOE.org



Agenda

- Introduction
- DQ2 Overview
- Demonstration File Processing and UI Reporting
- Next Steps/Action Items (Pilot, Production Rollout)



What is DQ2?

- Created to provide a preflight capability to the survey collection process
- Reduces time and effort to process and resubmit files
- UI (User Interface) provides greater flexibility and quicker access to error reporting
- Reduces utilization of expensive mainframe resources

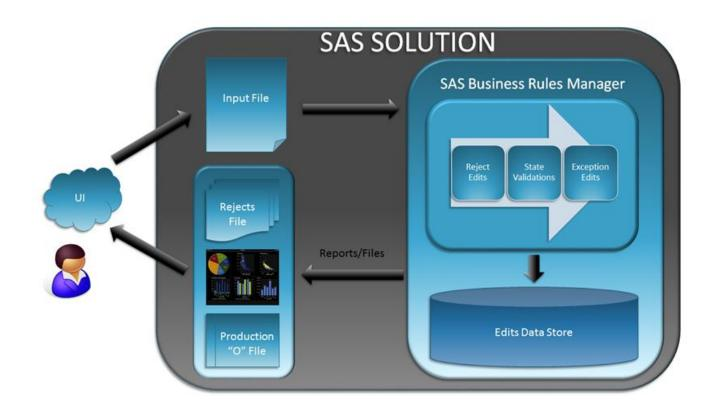


How does DQ2 work?

- Districts provide file uploads via TIBCO (secure FTP)
- Files uploaded to DQ2-In folder
- Files presented back in DQ2-Out folder
- SSO (Single Sign-On) authorization for DQ2 provides UI access
- UI provides visibility and error checking/reporting for rejects, validation and exceptions and "D" File generation



DQ2 Solution



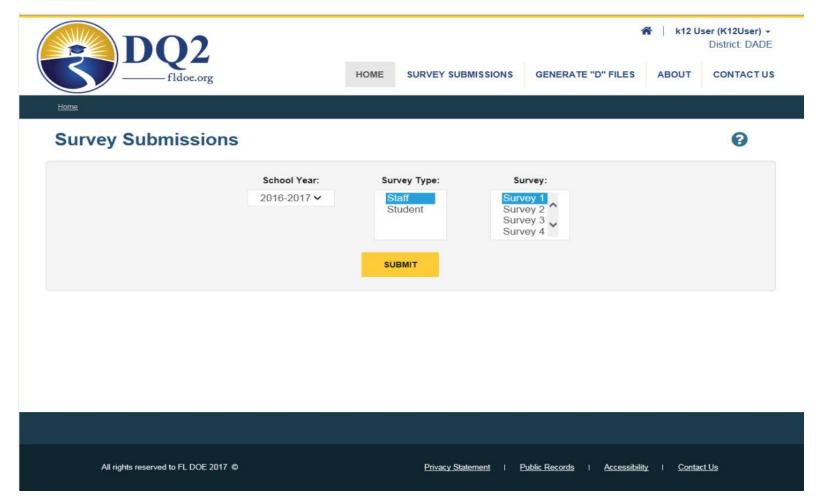


Getting Started

- 1. Setup TIBCO(Secure FTP) Credentials
 - For upload and download of files
- 2. Setup of SSO Account & DQ2 Authorizations
 - For access to the SSO/DQ2 Portal and resources

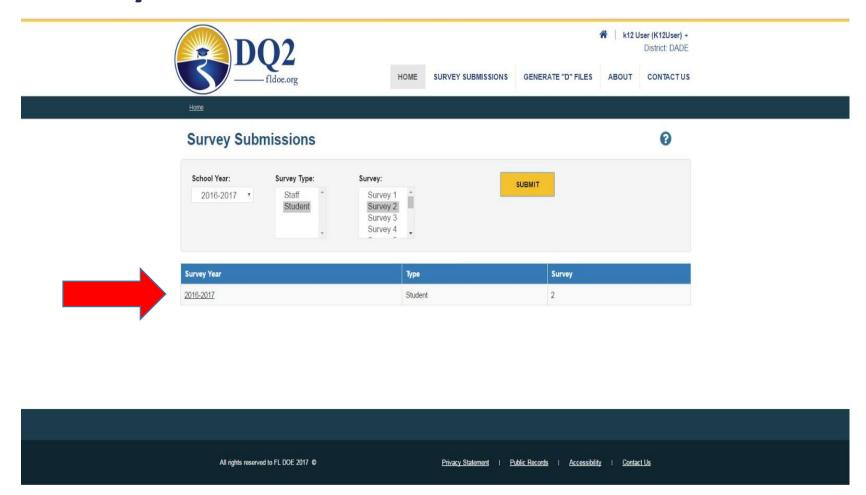


UI Displaying "Survey Submissions" Selections before SUBMIT



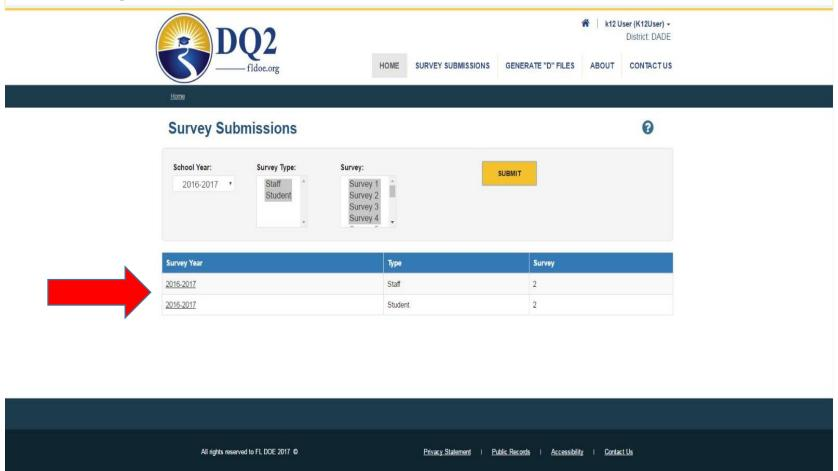


UI Displaying "Survey Submissions" Returned Survey Year after SUBMIT



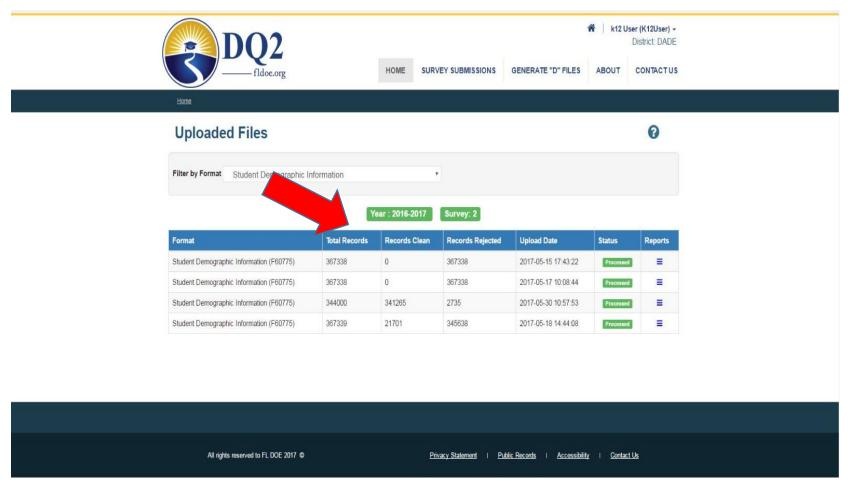


UI Displaying "Survey Submissions" Returned Survey Years for Staff and Student



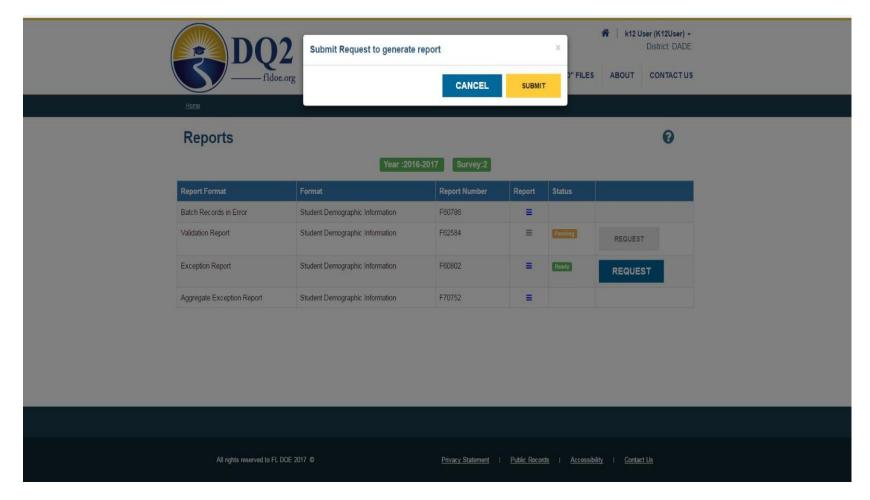


UI Displaying Uploaded Files after Selecting Survey Year – Shows Reject Information





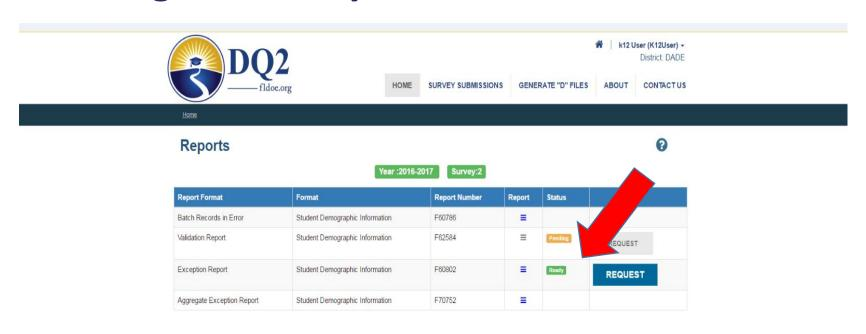
UI Displaying Available Reports Prior to SUBMIT



www.FLDOE.org



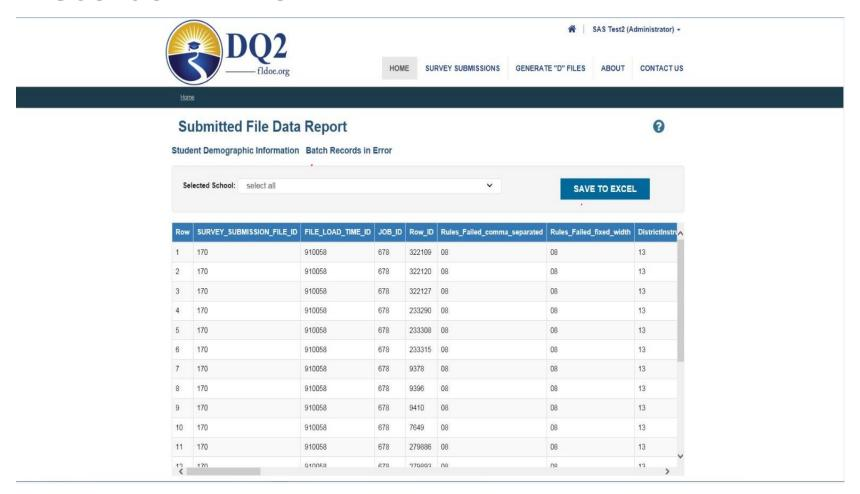
UI Displaying Available Reports Showing Pending and Ready





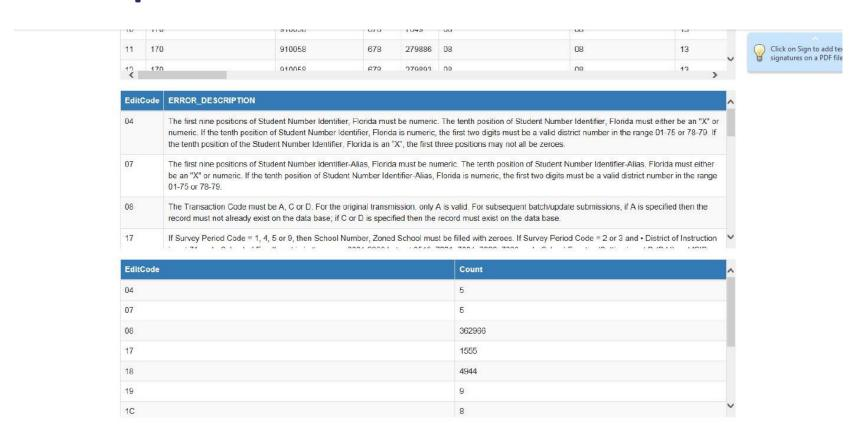


UI Displaying File Data Report Showing Batch Records in Error



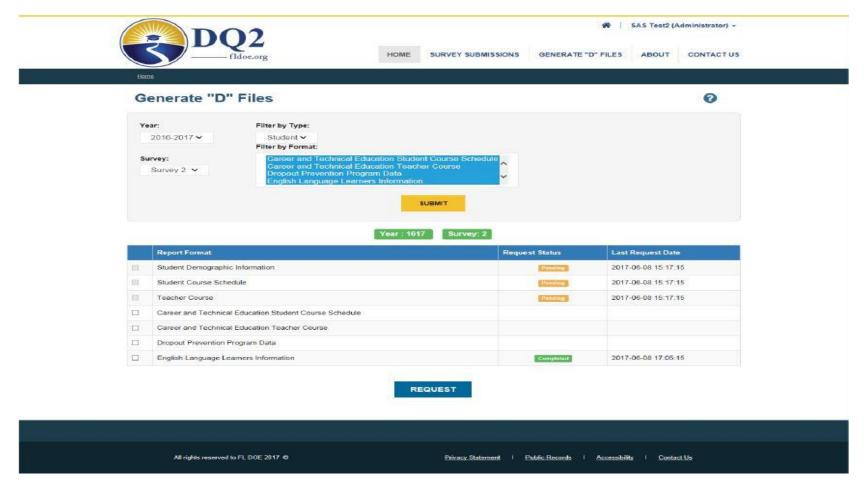


UI Displaying File Data Report Showing Error Descriptions and Edit Codes





UI Displaying "Generate D Files" Request Status Showing Pending and Completed





Next Steps/Action Items

- Phase II Pilot August, If you have questions or are interested in participating in the pilot, please contact us
- Production Rollout, Survey 2 Processing Window, September



Next Steps – Pilot Onboarding

- Setup SSO Account & DQ2 Authorizations
- Setup TIBCO(Secure FTP) Credentials
- Webinar Training, Demonstration
- Submit Files for Testing
- Review Results, Recommendations
- Pilot Complete



Questions?

Cole.Sousa@fldoe.org

850-245-0078

Gar.Schafer@fldoe.org

850-245-9073



www.FLDOE.org



www.FLDOE.org